


# An applicant's guide to completing the DBS application form

#### **General rules**

- Please do not submit photocopies of the application form, these will be returned.
- Please do not send any identity documents with your application.
- Use **BLACK INK** when completing this form and insert only one character in each box.
- Use CAPITAL LETTERS when completing this form.
- All sections in YELLOW and their associated fields are mandatory and must be completed.
- DO NOT COMPLETE QUESTION a28, a29 or section d these are no longer mandatory fields.
- If a field does not apply to you, please leave it blank. Do not enter N/A or any variation.
- If you make a mistake, put a line through and correct it to the right. DO NOT use correction fluid.
- Ensure you supply all of the addresses you have lived at in the last five years including any overseas addresses (see guidance on other addresses - rules).
- If there is insufficient space on the application form, download and complete a continuation sheet at www.homeoffice.gov.uk/dbs-continuation-sheet. If you do not have access to the internet, you can request this from the organisation that asked you to apply.
- If you have selected more than one of the YES/NO options in error, place a cross in the correct box and circle it.
- Keep your signature within the provided box.
- You must not include stamps or stickers on the form.
- Transgender applicants should contact the DBS sensitive applications line on 0151 676 1452 or email sensitive@dbs.gsi.gov.uk for further advice about completing the form.

If you have any further enquiries about the application process or on completing your application form, please contact the DBS Customer Services Call Centre on 0870 90 90 811.



### Section a - your current and previous names


If a field does not apply to you, please leave it blank. Do not enter N/A or any variation.

You will be asked by the Registered Body to confirm all of the details that you provide in this section.

- Enter your title in section a1.
- Enter your current surname in section a2.
- Enter your current forenames in section a3.
- Indicate whether you have been known by any other names by selecting yes or no at a4.
- If you select **yes** you **must** provide all other names you have been known by from **birth**.
- For each name you provide, you must ensure that the forename and surname fields are **both** completed.
- You must provide the from and to dates for every name you have been known by using the MMYYYY format only. Ensure your dates are entered in descending order.

- If you are using two names concurrently e.g. for professional purposes, you should enter your primary name in **a2/3** and your secondary name in **a5**, including forenames and enter the current date in the date to field.
- Applicants who were adopted before the age of 10 do not need to provide their name at birth.

If you need to provide any other names, you can use a continuation sheet available form **www.homeoffice.gov.uk/dbs-continuation-sheet** 



Enter your date of birth in section a14 using the DDMMYYYY format
 e.g. 8th February 1981 must be entered as:

If you do not provide a full date of birth or you use an alternative format, your form will be returned to you.

- Complete a15 a19.
- If you have a National Insurance Number (NINO), select Yes at a20 and enter your number in a21.

### Section a – driving licence

## Section b/c - current and other address

If you have a UK Driving Licence Number select yes at a22 and enter your number in a23.

This includes the Channel Islands and the Isle of Man. For more information visit www.homeoffice.gov.uk/dbs

We do not require foreign driving licence information.

#### **Driving Licence Format**

The correct driving licence format must be used. If you enter information incorrectly, your application form may be returned.

R	0	В	I	N	7	5	7	0	2	5	J	М	9	9	9	0	1
N	N	N	N	N	Υ	М	М	D	D	Υ	I	I	С	С	С	С	С

Characters	Explanation					
NNNN	The first five characters of your surname.					
YY	The year you were born. (These figures do not run in sequence in the driving licence number and appear as the 6th and 11th characters.)					
ММ	The month of your birth. For female applicants, the seventh digit will always have the value of five added to the first digit. e.g. November will appear as 61 instead of 11.					
DD	The day of your birth.					
II	The initials of your forename(s). If you do not have a middle name, the number nine will replace the 13th character.					
cccc	Randomly generated digits.					

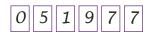
• If you have a passport, select Yes at a24 and complete sections a25 to a27.

Passport details must include number, nationality and country of issue.

#### **Your Current Address**

Provide the address where you are currently living in section  $\mathbf{b}$ . This will be where we will send the results of your DBS check. Provide all other addresses you have resided at in the last five years in section  $\mathbf{c}$ . For each address, ensure you provide:

- The house name/number and street.
- The town/city.
- The county.
- The postcode.
- The country.
- Enter the date you moved into your current address in **b37** using the MMYYYY format only.



• For previous addresses, enter the date you moved into and out of each of the addresses using the MMYYYY format only.

b current address	Please give details of your current address. This is the address to which all correspondence will be sent.
32 address	
33 town/city	WESTBROUGHTON
34 county	DERBYSHIRE
35 UK postcode	$L \ L \ 6 \ 7 \ 8 \ Y \ T \ 36 \ \text{country} \ U \ N \ I \ T \ E \ D \ K \ I \ N \ G \ D \ O \ M$
37 at address since	102008

### Section c - other addresses - rules

### What happens next?

- British Forces Post Office (BFPO) addresses only require the BFPO number and the dates you lived at the address.
- If you had no fixed abode for a period of time or you were travelling within the United Kingdom, enter NO FIXED ABODE or TRAVELLING in the first address line, the Town/City you were in and the dates you stayed.
- If you have worked or lived on a ship, include the mooring address of the vessel for the period you were aboard.
- If you lived at a protected address or a refuge, you only need to supply the address.
  Please do not make reference to the nature of this address.
- If you have lived overseas for an extended period, you should enter **OVERSEAS** into the first line of your previous address and enter the **country** and **dates** in the provided fields however we **do not** need to know about holidays on boats or ships unless they have essentially become your permanent residence, in which case it should be included.

#### Students/Travelling Employees/Medical Staff

- If you are a student, frequently travel with your work or are employed as medical staff and live in accommodation you may have another permanent address which you think of as home. This address maybe a family home or your parents house where you normally live when not away, for example during an academic year.
- There may appear to be gaps between your addresses, as you leave one address for another or your addresses may overlap. Whilst we are able to accept overlapping addresses, we will use your permanent address to fill any gaps in your address history provided a full five year period has been supplied.
- If you are having difficulty completing your address history, visit www.homeoffice.gov.uk/dbs or contact the DBS on 0870 90 90 811.

- Do not complete section d
- Complete all fields in section **e** and sign the declaration.
- Section e, question 55 is asked by the DBS to an applicant for Police National Computer (PNC) matching purposes only. If you have applied to and received confirmation from the police that a repealed offence has been removed from the PNC, you do not need to factor this offence into the answer given to this question. A repealed offence that has been removed from the PNC will not appear on a DBS certificate.
- Once you have completed sections **a**, **b**, **c**, and **e** of the application form, read through it to make sure that you have supplied all the information that has been requested.
- Record your Form Reference Number from the front of the application form so that you can track the progress online by going to www.homeoffice.gov.uk/dbs and selecting 'online tracking'.
- The online tracking service is free to use.
- As an applicant you must not send your form directly to the DBS.
- Your application form, and any continuation sheets you have used, should be handed back to the person who asked you to complete it, along with original documentation to confirm your identity.